

# **Rolling Service Doors**

Model ESD10

### Practical Design Applications

- Industry
- Distribution
- Healthcare
- Transportation
- Retail
- Utilities
- Education
- Hospitality/Public Space

267

#### **Benefits**

- Cornell can manufacture and ship most standard service doors in one to two weeks.
- Powder coated guides, bottom bar and bracket plates are standard.
- Size Flexibility each unit is built to exact opening size requirements.
- Compact Storage curtain stores in an overhead coil that is totally supported by the side guides.
- Low Life Cycle Cost rugged construction and commercial quality materials assure long life.
- Maintenance little to none.
- Repairs job records are retained and parts are readily available.

#### **Available Options**

- Vision windows
- Perimeter weather-stripping
- Cylinder or slide bolt locking
- Bottom bar sensing edge for motorized units
- Project specific wind load
- Operator covers for exterior mounted units or exposed operators below 8'-0" high

# FOOD LION

# **Specialty Service Doors**



#### **Matadoor**®

A highly visible safety orange colored breakaway curtain bottom section that controls damage and opening downtime.



#### ScreenGard<sup>™</sup> Door

Achieve visibility and ventilation while maintaining security and insect control. Perforated 20 ga. steel slats provide approximately 22% open space.



#### **Graphics Door**

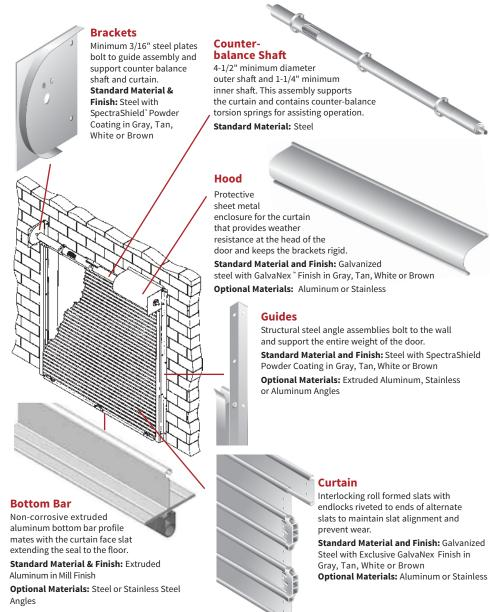
Durable, full color images applied to door curtains and hoods. Create sponsorhip opportunities, educate, inform or add aesthetic interest.



#### RapidResponse<sup>™</sup> Door

When impacted, extra curtain slats at the bottom of the curtain can be quickly removed and the door can be retured to normal operation during the initial service call.

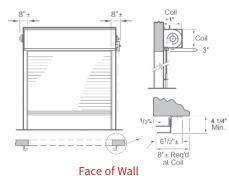
## **Service Door Components**



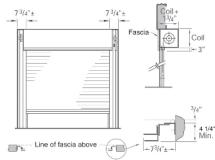
#### **Operation**

Push-up operation shown. Hand chain, hand crank and motors are available. Doors operate by rotating the shaft gear end. The opposite end of the shaft applies spring tension and is equipped with a spring adjusting wheel.

#### **Mounting & Clearances**



Maintains clearance of full opening, minimal exposed components.



Between Jambs

Mounts within the opening, fascia (front hood closure piece) required.

#### **Special Applications**

- Specified Wind Load doors can be configured to withstand the full range of specific wind load requirements. Third party performance validation.
- High Cycle Construction for doors expected to operate more than 20 cycles per day such as parking garage doors, sally ports and certain industrial applications.
- **Fast Acting Doors** doors designed to operate at a speed of 2 feet per second more than twice the speed of typical rolling doors.
- Horizontal Closures close off floor openings or cover tanks or machines.
- Combination Doors combines two different curtains on the same opening. Typically an insulated door is used in conjunction with either a ScreenGard door or an open design rolling grille.
- Craneway Doors have curtains designed in the shape of a "T" to accommodate overhead crane rails.
- **Sloping or Irregular Sills** special bottom bar designs meet odd floor conditions including slopes, curbs or rails.
- Pass Doors a hollow metal man door and hinged frame within a rolling door curtain.
- **Removable Guide Mullions** for wide openings that require full access on a limited basis.

#### **Optional Finishes**

- Galvanized steel with exclusive GalvaNex<sup>™</sup> Finish in Gray, Tan, White or Brown
- Aluminum in Mill, Clear or Color Anodized
- Stainless Steel, 300 Series #4 Finish
- Hot-dip Galvanizing on Steel Components
- Powder Coat Finish in Selected Color
- Zinc Rich Gray Corrosion-Resistant Powder Coating

## SpectraShield°Powder Coat Finish

Cornell's SpectraShield Powder Coat Finish adds durability and aesthetic value to our products in a choice of over 200 colors. Surface preparation and the coating process produces a smooth, long lasting finish at controlled costs.





An ISO 9001:2008 Registered Company

Crestwood Industrial Park
Mountain Top, PA 18707
TEL 800.233.8366 • FAX 800.526.0841
Architect & Design Support: Ext. 4551
Website: www.cornelliron.com
Email: ADS@cornelliron.com